

# 0445120347 Injector CRIN2-16 Technical File

SKU: Y2T30445120347/G1W20445120347











# 0445120347 Injector CRIN2-16 Technical File

PHONOLL, PHONOLL, PHONOLL

# Content

04451	20347 Ir	njector CF	RIN2-16 T	echnical	File	-8100	Stor.	3750	2000	8000	98 <sup>90</sup>	2
	5120347								, př			2پې
37 1 T	1.04451	20347 In	jector's E	Basic Info	rmation		970	9/1				2
1	.2.04451	20 <sup>-</sup> 347 In	jector's (	Common	Part Nu	mber						2
. cc <b>1</b>	.3.04451 .4.04451	20347 In	jector's N	<b>Matching</b>	Informa	tion	97 <sup>5</sup>	55	7	1	55 <sup>5</sup>	<u>2</u>
1	4.04451	20347 In	jector's F	aramete	r	400,000	Siller	387	357	25,	200	2
1	6.04451	20347 <u>I</u> n	jector's (	Quality Co	ontrol	بسنساتي	اتون	بسسماتين	,,,,,,,,,,,,,,,,,,,,,,,,,,,,,,,,,,,,,,			3
30 <sup>0,000</sup> 1	.6.04451 .6.04451	20347 In	jector's (	Customize	ed Servi	ce		691555				
												3
. og <b>T</b>	8.04451	20347 In	jector's T	esting St	andard a	and Cert	ificate	il <sup>ri</sup>	11 <sup>1</sup>			S 5
1	.9.04451	20347 In	jector's \	Warranty	Instruct	ions	dil.	31	2500	Sp.	Shipper.	5
												e
2.044	.10.0445 5120347	Injector	Technical	Support	630000	1000	2000	10 m			100	<del>6</del>
	1.04451											E
	2.04451										55	<u>6</u>
2	.3.04451	20347 In	jector's I	nstallatio	n	-830,000	- St.	87%	2000	2000	98°-	5 <sup>10</sup> 7
2	4.04451	20347 In	jector's F	Reasons f	or Not V	Vorking	Normally	/a=	ari			et 7
			_	_	-		-	-	-	_		-
3.044	5120347	Injector'	s Purchas	e and De	elivery	<u> </u>	of Look	5 <sup>55</sup>	70°	eri	55	<u>ا</u> ع
3	.1.04451	20347 In	jector's F	urchase	Paymen	t Terms.	Ships.	33,000	32,000	30,00	\$150m	8
3	2 04451	20347 In	iector's N	Main Sale	s Marke	ts	-4		_=		-4	8ئت
3	.3.04451	20347 In	jector's [	Declaratio	on Requi	rements	 5 251					8
	.4.04451											<u>9</u>
3	.5.04451	20347 In	, jector's L	ead time	i	ς™ 	ort.	er i	97 <sup>1</sup>	eri Tragani	6.5 	્ર ડુ
	.6.04451									2000	Store.	9
3	7.04451	20347 In	jector's F	acking	di	g:[	اتور	انتون	i			وتن
4.044	5120347	Injector'	s Storage	Standard	d ::::::::::	200.300	2000	2000				10
5 Con	nany Info	ormation										11
5	1 Compa	ny Introd	uction	The state of the s	Singapoli	<u> </u>	5 <sup>55</sup>	5 <sup>(5)</sup>	11	<u> 115 </u>	1 <sup>5</sup>	ii. 11
5	.2. Sales-r	nen's Coi	ntact Info	rmation.	\$100m	-2/2/20-7	-25,000	-3500	-35,000	350	350	12
	yright Sta			d	::I	g:[	, gril		.g::i		.c	12
	-31 July	-31/2/2007	2000 C	200 July 1	-579,350	SPORE	SHOP	-910 <sup>50</sup>	-Style 1995	-817500	21/2/2019	30 <sup>0</sup>
1.100	The world	T LOSS	5	The second	S. Carrier	F1 1000	57° , 550	9 <sup>(5)</sup> , 199		The world	The said	gS .
8000	Biller	3000	9800	-300	-830	-8/0	8000	833	80000	80000	335	-500
40		d	d	eter	5	d .	ort o	of	erii	eti	erii San	es .
Sales and	S14.700.	Shipping.	Stylene.	20/g 200g.	2007	400	386700	S1/1/200	37,500	Shipper.	SHIP STONE	400
	_			_	-		-	_	_	_	-	
. 100	7 <sup>%</sup>		District.	O Comment	T	St. Jak	ort	90°	eri	ATT LOOK	Allen	17



# 0445120347 Injector CRIN2-16 Technical File

# 1.0445120347 Injector's Introduction

# 1.1.0445120347 Injector's Basic Information

Title	China made new high quality diesel injector 0445120347 CRIN2-16
SKU SKU	G1W20445120347 (High quality)
SKU	W20000B2B120347(High quality)

# 1.2.0445120347 Injector's Common Part Number

# (1) Injector's Exchange Information

Injector Part Number	Universal Part Number	Re-manufactured Part Number			
0445120347	0445120516	and the state of the state of			
0443120347	/	,			

# (2) Injector's Application Information

Injector Part Number	PERKINS Car Number	Car Num ber	NEW HOLLAND Car Number
0445120347	T4 10631	/ /	- 100 Mg - 100 Mg
34, 34,	STORY	200	Stor. Stor.

# (3) Injector's Part Number Common Writing

0445120347, 0 445 120 347, 0445 120 347, 0445120 347, 0 445120347, 0 445120 347, 0445120516, 0 445 120 516, 0445 120 516, 0445120 516, 0 445120516, 0 445120 516

# 1.3.0445120347 Injector's Matching Information

Vehicle Brand	Series	Car Model	Engine Model	Production Date	Power (KW)	Horse Power	Emissio n Standar ds	Manufact urer	Emissio ns (L)	Cylin der	Power Source (V)
PERKI NS	1100	STEEDILL PHER	1104D- E44T	09/2014 -	68- 74.5	92- 101	1. Sh <sup>1,3195</sup>	PERKI NS	4.4	<b>.4</b> ***	24
PERKI NS	1100	\$500 <sup>477</sup> 548.5	1104D- E44TA	09/2014 -	74.5- 106	144	15 P. S.	NS	4.4	4	24
PERKI NS	1100		1106D- E66TA	09/2014 -			anti	PERKI NS	6.6	6 6	12

# 1.4.0445120347 Injector's Parameter

Adaptation System: Common Rail System

**Injector Series: 120 Series** 

Parameter Performance: CRIN2-16

Matching Accessories: Gasket F 00R J01 453 (7.73\*14.36\*1.49)

 $\label{lem:mob_whatsapp: +86 13410541523 Tel: +8675523215133} \\ Email: \underline{ruby@shumatt.com} \\ Website: \underline{www.shumatt.com} \\$ 

Injector Type: Electromagnetic Injector
Support System Maximum Pressure: 1,600

**Vehicle Configuration Information: CATERPILLAR/PERKINS** 1.5.0445120347 Injector's Specifications and Dimensions **Injector Size:** 21.5cm\*4 cm \*4 cm = 344cm³ (L\*W\*H=V)

Injector Net Weight: 0.55kg

Gross Weight: 0.6kg

Injector Quality: China Made Brand New Injector
Package Size: 28cm\*7 cm \*7 cm = 1372cm<sup>3</sup>
Injector Type: Diesel Common Rail Injector

MOQ: 4 Pieces

# 1.6.0445120347 Injector's Quality Control

# (1) Injector Testing

All injector spare parts are tested for electrical characteristics, accuracy, high temperature, low temperature, withstand voltage, leakage, durability, and various working conditions.

# (2) Injector Assembling

And the quality control of the injector production and installation process, our company strictly follows the standard product installation data and product installation steps to install, such as injector stroke test, injector solenoid valve tightening torque, injector nozzle tightening torque,

## (3) Injector Inspection

The factory inspection of the injector is undergone full inspection, random inspection, and batch inspection three inspections. Different brands of test benches are used to test the same fuel injector for a total of no less than three times for factory inspection, and the fuel injector installation and test environment are progressed in dust-free workshop.

### 1.6.0445120347 Injector's Customized Service

(1) Injector's Customized Service: Meet the customized needs of OEM manufacturers for shell lettering, logo engraving, injector internal packaging, injector external packaging and labels customized, etc.



Injector nozzle engraving



Injector shell lettering and QR code



Injector solenoid valve engraving



Injector box and label

The purchased of customized injector are not less than 10 pieces.

Customized injector packages no less than 1000 pieces.

Customized products involve the need of specify logo, the OEM manufacturer needs to provide trademark authorization and the sample of logo image file.

⚠ Once the customized fuel injector is sold, it cannot be returned or exchanged if there is no quality problems.

### 1.7.0445120347 Injector's Packing List and Package Size

# (1) Injector Spare Parts List

 $\label{lem:mob_whatsapp: +86 13410541523 Tel: +8675523215133} \\ \text{Email:} \underline{\text{ruby@shumatt.com}} \\ \text{Website:} \underline{\text{www.shumatt.com}} \\$ 



	[2] (-7) (-1) (-1)		
No.	1	2	3
Image			
Name	Fuel Injector	O-Ring	Gasket F 00R J02 175
Description	Fuel injector part number 0445120347	Ensure to meet the standard of the sealing performance between the injector and the engine	Made of brass, used to ensure the tight fit between the injector cap end and the engine
No.	75° 4 57° 57°	97 9 <b>5</b> 97	6 %
Image	gas		Status C. State
Name	Nozzle Protective Cover Cap	Injector shell protective cover	Solenoid valve protective cover
Description	Protect nozzle holes from being polluted and blocked	Protect the injector inlet hole from being polluted and blocked	Protect the solenoid body and terminal posts from external forces
No.	1 (1 ( ) ( ) ( ) ( ) ( ) ( ) ( ) ( ) ( )	Str. Strate, Strate, Strate,	9
image		art.	2/k <sup>2</sup> / <sub>2</sub>
No.	VCI Anti-rust Bag	Bubble Bag	Injector Packing Box
Image	Prevent fuel injector from rusting	Prevent the injector from being damaged by external forces	Place injector and injector accessories

▲ Minors are forbidden to use the fuel injector assembly, O-ring, gasket, nozzle protective cover, fuel injector house protective cover, solenoid valve protective cover, VCI anti-rust bag, and air bubble bag to avoid personal injury.


▲ O-ring and gasket are disposable installation accessories, and need to be replaced for re-installation.

▲ The nozzle protective cover, the injector house protective cover, and the solenoid valve protective cover are recyclable accessories that can be reused.

▲ VCI anti-rust bags and bubble bags are non-degradable materials, please dispose of them properly after using.

▲ The injector and the installation parts should be coated with appropriate sealing oil during installation.

# (2) Injector box size



 $\label{lem:mob_whatsapp: +86 13410541523 Tel: +8675523215133} \\ \text{Email:} \underline{\text{ruby@shumatt.com}} \\ \text{Website:} \underline{\text{www.shumatt.com}} \\$ 



No.	Name			In	jector P	ackage Siz	e (cm)	)		
<b>1</b> (%	<b>Injector Box</b>	200	1000	200	-35	28*7*7	_200	-30	-35	-855

## 1.8.0445120347 Injector's Testing Standard and Certificate

We can provide the factory quality inspection test report of each injector to ensure that each injector delivered meets the engine performance indicators.



# 1.9.0445120347 Injector's Warranty Instructions

## (1) . Product Warranty Conditions and Instructions

It is necessary to provide pictures, videos, or test reports detected by the injector inspection equipment when the injector is abnormal during use as evidence to feed back to the salesman.

Abnormal conditions are properly explained such as: 1.Smoke, 2. Engine shake, 3. Difficulty starting the engine, 4. Engine noise, 5. oil leakage etc.

# (2) . Injector Warranty Coverage

Within 15 days after customer receives the **0445120347** injector, if there is a performance failure and the product has no appearance damage, customer can choose to replace it or repair it;

If the **0445120347** injector has performance problems during the warranty period (3 months), and it is confirmed that it is product's problems after testing, you can contact our salesmen to replace the same model or a reworked product with the same performance for free;

If the injector house has obvious scratches, it can only be repaired and it will be returned as it is if the product is confirmed to be fault-free.

▲ Tips: For products not covered by warranty, our company can provide paid maintenance services. For products after paid repaired, the same performance problem will have a free warranty period within 3 months from the date of repairing.

# (3) . Injector Out of Warranty Coverage

The warranty period has expired.

Injector failure caused by high temperature, high pressure, humidity, rain and snow, saline-alkali land, earthquake, and used in abnormal environment.

Customer disassembles or repairs the injector personally resulting in damage to the injector.

Injector damage caused by man-made reasons (throwing, strong magnetic field magnetization, set fire).

Injector failure or injector damage caused by non-injector design, technology, manufacturing, quality and other issues.

Injector failure due to system pressure exceeding system approved pressure.

Injector failure caused by system voltage exceeding approved voltage.

Injector failure caused by impurities (water, lead, aluminum powder, iron powder, sulfide) in the

 $\label{lem:mob_whatsapp: +86 13410541523 Tel: +8675523215133} \\ \text{Email:} \underline{\text{ruby@shumatt.com}} \\ \text{Website:} \underline{\text{www.shumatt.com}} \\$ 



system fuel exceeding the standard requirements.

Injector failure caused by not installing according to the tightening torque specified in the vehicle engine maintenance manual (the tightening torque is too large or too small).

Injector failure caused by not following the installation angle specified in the vehicle engine maintenance manual.

Injector failure caused by not following the cleaning requirements specified in the vehicle engine maintenance manual.

Injector failure caused by failure to replace consumable parts as specified in the vehicle engine maintenance manual.

Injector failure caused by not complying with the intake system fit clearance and exhaust system fit clearance requirements specified in the vehicle engine maintenance manual.

Failure to replace the consumable parts and the fitting clearance of the oil inlet system pipeline and the fuel injector connection in accordance with the fuel intake system specified in the vehicle engine maintenance manual.

# 1.10.0445120347 Injector's Manufacturer

Injector's manufacturer: Shenzhen Shumatt Technology Co., Ltd

# 2.0445120347 Injector Technical Support

# 2.1.0445120347 Injector's Part Number Location

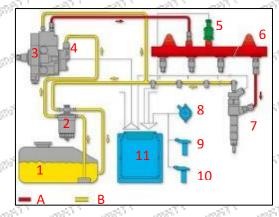
1) E.g.: The injector part number see as follows



No.	Name
	brand, logo, part number,
Show Show	series number
В	nozzle part number

### 2.2.0445120347 Injector's Application Scenarios

Common rail system is an oil supply method refers to the diesel oil from the fuel tank sucked out by the gear pump through the oil-water separator and the gear pump to diesel fine filter, high-pressure pump, common rail pipe, and fuel injector, all together with the closed-loop fuel supply system composed of sensors and ECU that completely separates the generation of injection pressure and the injection process from each other.



Pic No. 1

 $\label{lem:mob_whatsapp: +86 13410541523 Tel: +8675523215133} \\ Email: \underline{ruby@shumatt.com} \\ Website: \underline{www.shumatt.com} \\$ 



No.	Name	No.	Name	No.	Name	No.	Name
1,000	Tank	5 5	Common Rail Pressure Sensor	9	Engine Crankshaft Sensor	o A	High Pressure Oil Circuit
2	Diesel Filter	6	Common Rail Pipe	10	Camshaft Sensor	В	Low Pressure Oil Circuit
3)	High-Pressure Pump	7.35 7.35	Injector	11	ECU Electronic Control Unit	State of	
4	Fuel Gear Pump	8	Accelerator Pedal				

# 2.3.0445120347 Injector's Installation

# (1) .0445120347 Injector's Installation Precautions:

**The replacement of the fuel injector must strictly follow** the electrical system, the approved pressure of the low-pressure fuel intake system, the approved pressure of the high-pressure fuel circuit system, and fuel system replacement consumables requirements (including the low-pressure fuel circuit system filter 度 and the high-pressure fuel circuit) specified

A Replacement of wearing parts of the fuel system, cleaning requirements for the connection between the fuel system and the injector, the fitting clearance of the fuel injector connection, the installation angle and tightening torque of the injector, the fitting clearance of the intake system, and the fitting clearance of the exhaust system to ensure the service life of the engine and the normal operation of the injector.

⚠ When installing the fuel injector on the engine, it is necessary to clean the engine block, cylinder head and other parts connected to the fuel injector, and ensure that there is no dust, carbon deposits, water, rust spots, etc.

▲ Before installing, check whether the fuel injector nozzle gasket has been replaced and installed on the fuel injector.

▲ When installing the fuel injector, apply lubricant between the fuel injector, fuel nozzle sealing gasket and o-ring

▲ Without replacing new gasket can lead to: deformation of the tight cap of nozzle, deformation of nozzle, deformation of nozzle orifice, oil leakage and air leakage, which will cause serious damage to the fuel injector and nozzle to break and cause damage to the engine.

⚠ When installing the injector on the engine, please carefully check the components related to the installation of the injector, such as the injector pressure plate, screw, injector rod and other accessories are not deformed, and install it in strict accordance with the operation steps of the engine maintenance manual.

▲ It is forbidden to operate the bare injector for a long time in an environment with serious dust pollution and corrosion to iron products.

▲ It is forbidden to operate the bare injector for a long time in a strong magnetic field environment.

# 2.4.0445120347 Injector's Reasons for Not Working Normally

- (1) There is air in the oil circuit of the engine fuel system.
- (2) Vehicle oil pump oil supply system is not normal.
- (3) Engine common rail system oil leakage or pressure limiting valve damage.
- (4) There is a short circuit, cutting out and poor contact in the wiring harness connected to the fuel injector of the vehicle.
- (5) The long-term placement of the injector causes the anti-rust oil to solidify, and the internal components are stuck or the oil holes are blocked.
- ▲ Before installing, carefully check whether other components in the common rail system except the fuel injector is damaged so as to prevent the fuel injector from not working properly after being replaced.

# 2.5.0445120347 Injector's Causes of Damage

 $\label{lem:mob_whatsapp: +86 13410541523 Tel: +8675523215133} \\ \text{Email:} \underline{\text{ruby@shumatt.com}} \\ \text{Website:} \underline{\text{www.shumatt.com}} \\ \\ \text{ } \\ \text{$ 

- (1) Didn't operate properly according to engine maintenance manual during disassembly or installation, resulting in damage to the injector .
- (2) The fuel oil used for the vehicle does not meet the standard cause damage to the injector, such as: the water content in the fuel oil exceeds the standard, iron powder, aluminum powder, sulfide impurities exceed the standard, etc.
- (3) The engine is not regularly maintained according to the engine maintenance manual (please refer to the vehicle maintenance manual for the maintenance mileage). For example, failure to replace the lubricating oil of the engine system for a long time will cause abnormal wear of the engine, excessive exhaust gas volume or a large amount of carbon deposits inside the engine. The filter is not replaced during maintenance or the replaced filter cannot reach the original filter standard. all above reasons can cause damage to the injector.
- (4) The abrasion of the oil pump produces iron powder and aluminum powder enter the fuel injector and cause damage to the fuel injector.
- (5) The deformation and abrasion of fuel tank result in iron powder or aluminum powder entering the fuel injector and causing damage to the fuel injector.
- (6) The fuel injector is damaged due to replacement or adjustment of the relevant parts of the fuel injector. For example, the valve clearance does not meet the standard after the engine is repaired, the replacement or modification of the wiring harness connected to the injector fails to meet the original standard.
- (7) The engine is overheated and overloaded for a long time working results in damage to the fuel injector.
  - (8) The injector will be damaged naturally at the end of its working life.
- (9) The injector is magnetized (injector parts' magnetic exceeded) causing the injector to not work properly.

A Before replacing the fuel injector, please check the engine parts carefully according to the engine maintenance manual to avoid the fuel injector being damaged again after replacement.

# 2.6.0445120347 Injector's Technical Support Obtaining Methods

(1) (1) Injector Technical File, visit <a href="http://shumatt.com">http://shumatt.com</a> to get the technical file.

# (2) Injector Technical Videos

**Facebook: Visit** <a href="https://www.facebook.com/hison.li">https://www.facebook.com/hison.li</a> to get the technical videos, constantly follow can get more information.

**YouTube:** <a href="https://www.youtube.com/channel/UCByvYBx7VjV">https://www.youtube.com/channel/UCByvYBx7VjV</a> mAfxh Hu-aw to get the technical videos, constantly follow can get more information.

**Shumatt:** Visit <a href="http://shumatt.com">http://shumatt.com</a> to get the technical videos.

# 3.0445120347 Injector's Purchase and Delivery

### 3.1.0445120347 Injector's Purchase Payment Terms

**Payment Terms:** T/T, PayPal, Alipay, WeChat

Please contact our salesmen for specific payment information.

### 3.2.0445120347 Injector's Main Sales Markets

Injector main sales markets: Asia, Europe, North America, South America, Africa etc.

# 3.3.0445120347 Injector's Declaration Requirements

Shumatt can assist customers to provide the following documents for import customs clearance: contract,

Mob/Whatsapp: +86 13410541523 Tel: +8675523215133 Email : <a href="mailto:ruby@shumatt.com">ruby@shumatt.com</a> Website : <a href="mailto:www.shumatt.com">www.shumatt.com</a>



invoice, packing list, bill of lading, insurance policy, certificate of origin, etc.

# 3.4.0445120347 Injector's Shipping Ways

Destination in China areas: SF Express, Debon Express, the corresponding logistics company can be provided according to customer requirements in special cases.

Destinations out of China's areas: DHL, UPS, FedEx, TNT air, ocean or other shipping methods required by

# 3.5.0445120347 Injector's Lead time

Lead time: Send out within 3 – 7 working days after receiving payment (Except for special products and special cases)

### 3.6.0445120347 Injector's Logistics Time for Destination Out of China's Areas

# DHL Logistics Time:

Country or Region of Departure	Hong Kong, China	Other Countries or Regions of Asia	Australia and New Zealand	Europe	America	Other Countries
China's Mainland	7 Days	7 Days	8 Days	8 Days	8-12 Days	7-10 Days

### UPS Logistics Time: Country or Region of Departure: China's Mainland

Country of Destination	Estimated Arrival Time	Country of Destination	Estimated Arrival Time	Country of Destination	Estimated Arrival Time
Japan	3 Days	UK	5-7 Days	Egypt	5-7 Days
Turkey	5-7 Days	Singapore	3 Days	Switzerland	5-7 Days
Bahrain	5-7 Days	Latvia	7-10 Days	New Zealand	7-10 Days
Sri Lanka	5-7 Days	Thailand	3 Days	Austria	5-7 Days
Romania	5-7 Days	Vietnam	3-5 Days	Estonia 300	5-7 Days
Malaysia	3-5 Days	Israel	5-7 Days	Mexico	7-10 Days
France	5-7 Days	America	5-7 Days	United Arab Emirates	5-7 Days
Italy	5-7 Days	Netherlands	5-7 Days	Bengal	7-10 Days
Lebanon	5-7 Days	Philippine	3-5 Days	Greece	7-10 Days
South Korea	3 Days	Spain	5-7 Days	Myanmar	5-7 Days
Canada	5-7 Days	Germany	5-7 Days	Saudi Arabia	7-10 Days
Portugal	5-7 Days	Australia	5-7 Days	South Africa	7-10 Days
Denmark	5-7 Days	Belgium	5-7 Days	Ukraine	7-10 Days
India -	-7-10 Days	- Qatar	7-10 Days	Poland	5-7 Days
Indonesia	3-5 Days	Morocco	7-10 Days	Pakistan	7-10 Days
Kuwait	7-10 Days	State	ANDER ANDER		PRODUCT TROP

The logistics time is for reference only, subjects are according to the actual arrival.

# 3.7.0445120347 Injector's Packing

**Domestic express packaging:** Usually wrapped in waterproof scotch tape, such as picture No.2. International express packaging: Wrapped with waterproof yellow tape After wrapping the black 201 1 200 A B16300

protective film, such as picture No. 3.

Pallet Shipping: Use fumigation free and recycling trays that meet export requirements, and use white wrapping protective film to wrap and bind with cable ties for the outside, such as picture No. 4, Also, the products can be packaged according to customers' requirements.

⚠ The packing tray is made of plastic and can be recycled.

Mob/Whatsapp: +86 13410541523 Tel: +8675523215133 Email: ruby@shumatt.comWebsite: www.shumatt.com

- ▲ Transparent tape, yellow tape, black wrapping protective film, white wrapping protective film are non degradable materials, please dispose of them properly.
- ▲ Minors are prohibited from using transparent tape, yellow tape, black wrapping protective film, and white wrapping protective film to avoid personal injury.



Pic No. 2

Domestic express packaging:

Wrapped by Transparent tape
black protective film



International express packaging:
Wrapped with yellow tape after wrapping



Pic No. 4

**Pallet Shipping:** Use pallet that meet export requirements, and use white wrapping protective film to wrap and bind with cable ties

# 4.0445120347 Injector's Storage Standard

# (1) Choose a suitable storage place

The warehouse and cargo yard where the fuel injector is stored should be kept clean and dry, and away from the factory buildings that generate harmful gases and dust; do not mix with acid, alkali, salt and other substances; the storage place should have a good drainage system; the cargo yard should be flattened with gravel or furnace ash etc. to enhance the water permeability of the surface layer to keep the reservoir area dry.

### (2) Strict requirements of warehousing

Strict inspections should be carried out when the fuel injectors are put into storage, the surface

Mob/Whatsapp: +86 13410541523 Tel: +8675523215133 Email : <a href="mailto:ruby@shumatt.com">ruby@shumatt.com</a> Website : <a href="mailto:www.shumatt.com">www.shumatt.com</a>

cleaning work should be done well to remove water traces, oil stains, ash and other dirt, remove the rust and do anti-rust treatment in time. Packaged injectors must be protected from damage.

# (3) Keep the warehouse dry and preventing moisture

The relative humidity is usually below 70% for the fuel injectors placed in the room, and the corrosion of the fuel injectors is significantly reduced.

Injectors must be stored in the warehouse, and they are forbidden to store in the same warehouse with commodities with high water content.

# (4) Stack Properly

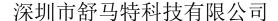
After the injector is exposed to rain, the corrosion rate will increase significantly. The purpose of sealing is to isolate the injector from rainwater and humid air, so the warehouse window should be checked in time to avoid rainwater entering the warehouse

If the fuel injector package is damaged, it should be repaired or replaced; when the package is damp, the packaging material should be dried; if the original anti-corrosion and oil applied at the factory is found to be damaged or dried up, it should be cleaned and re-applied oil in time.

- ▲ It is forbidden to leave the injector exposed in the air for a long time.
  - ▲ It is forbidden to store acid, alkali, salt and other substances together with the injector.
  - ▲ The unpacked fuel injector must be rust-proof during secondary storage.

# ● Office Locations ● Global Exhibitions 5.1 Company Introduction Chinese Name: 深圳市舒马特科技有限公司 English Name: Shenzhen Shumatt Technology Co., Ltd ■ Mob Phone/WeChat: +86-13410541523 ■ HK Telephone: +852-67653489

 $\label{lem:mob_whatsapp: +86 13410541523 Tel: +8675523215133} \\ Email: \underline{ruby@shumatt.com} \\ Website: \underline{www.shumatt.com} \\$ 





Telephone: \_+86-755-23215133

Email: ruby@shumatt.com

**Website:** www.shumatt.net

Shenzhen Office: 11-12, Floor 14, Building 13, Qinchengda Building, Exit A, Honglang North Subway Station, Bao'an District, Shenzhen, China's Mainland

Shenzhen Office: Room 428-430, Building B, Huafeng Zhigu Technology Industrial Park, Exit B, Fuyong Metro Station, Bao'an District, Shenzhen, China's Mainland

Hong Kong Office: Jianfa Street Industrial Zone, Tuen Mun, New Territories, Hong Kong, China

After-sales Service Address: Please contact our salesmen to obtain and provide the corresponding product maintenance reasons (Reference: 1.8. 0445120347 Injector Warranty Instructions.)

### 5.2. Sales-men's Contact Information


No.	Name	WeChat/ WhatsApp	Email	A	You Tube
<b>1</b> 9%	Ruby	+86-13410541523	ruby@shumatt.com	Hison Li	Hison Li
2	lvy	+86-18025309821	sales@shumatt.com	Ivy Shumatt	Shumatt IVY
3	Rebecca	+86-18025349821	sales01@shumatt.com	Rebecca SHUMATT	SHUMATT Rebecca
4	Janny	+86-18028749821	sales02@shumatt.com	Janny shumatt	Janny Shumatt
5	Sam Sin	+86-13316859821	Sales8@shumatt.com	Shumatt Sam	Sam Shumatt
6	Natalie	+86- 18938945856	sales15@shumatt.com	Shumatt Natalie	Lin Natalie
7500	Ada S	+86-1342286348	sales5@shumatt.com	Shumatt Ada	Ada Shumatt
8	Hison Li	+86-18318811871	web@shumatt.com	Hison Li	Hison Li
99 <sup>©</sup>	Mecca	+86-18938948618	sales11@shumatt.com	Shumatt Mecca	Shumatt Mecca
10	Eric:	+86 18319033488	sales3@shumatt.com	d sd	eri eri
<b>11</b>	Wayne ( Joaquín enespañol)	+86-13316959821	wayne@shumatt.com	shumattway ne	Wayne Shumatt
12	Sylvia	+86 18312499884	sales6@shumatt.com	of motor	off with
- 20	Aur. 7420.	Visit http://shumatt.com to ob	otain the latest information of salesm	en Julion	all all
		PS: Shumatt's sales-men's e	mails are all end with @shumatt.com	1	- Pr. 1

# 6. Copyright Statement

The copyright of any contents (including but not limited to parameters, data, text, charts, images, sounds or videos, etc.) provided in "0445120347 Injector CRIN2-16 Technical File" belong to Shenzhen Shumatt Technology Co., Ltd. Without the prior written permission of Shenzhen Shumatt Technology Co., Ltd., you are not allowed to modify any contents in "0445120347 Injector CRIN2-16 Technical File" in any way. At the same time, any conditions to spread, re-post, display the contents of "0445120347 Injector CRIN2-16 Technical File" should indicate that the cited article is from Shenzhen Shumatt Technology Co., Ltd., Any actions failure to follow above conditions to use "0445120219 Injector CRIN2-16 Technical File" will violate the "Copyright Law of the People's Republic of China" and other laws and regulations and the

Mob/Whatsapp: +86 13410541523 Tel: +8675523215133 Email : <a href="mailto:ruby@shumatt.com">ruby@shumatt.com</a> Website : <a href="mailto:www.shumatt.com">www.shumatt.com</a>





 $\label{lem:mob_whatsapp: +86 13410541523 Tel: +8675523215133} \\ \text{Email:} \underline{\text{ruby@shumatt.com}} \\ \text{Website: } \underline{\text{www.shumatt.com}} \\ \\ \text{ } \\ \text{$